# Pop-Facts® Demographics | Population & Race



Trade Area: 100 Blackjack Road - 5 mi.

**POPULATION** 

27,304

**HOUSEHOLDS** 

9,603

**ETHNICITY** 



3.0% Index:100

Hispanic/Latino

**HISPANIC ORIGIN\*** 



41.0% Index:68

Mexican

**HOME LANGUAGE\*** 

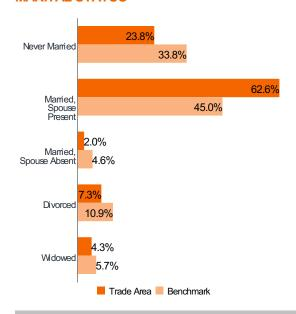


96.8%

Index:124

Only English

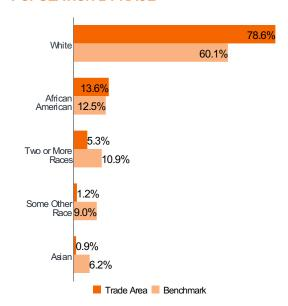
### **MARITAL STATUS**



### **POPULATION BY AGE**

Age	Count	%	Index
0 - 4	1,717	6.3	108
5 - 9	1,772	6.5	109
10 - 14	1,896	6.9	112
15 - 17	1,100	4.0	105
18 - 20	976	3.6	88
21 - 24	1,256	4.6	89
25 - 34	3,467	12.7	95
35 - 44	3,415	12.5	97
45 - 54	3,703	13.6	112
55 - 64	3,629	13.3	105
65 - 74	2,873	10.5	99
75 - 84	1,197	4.4	84
85+	304	1.1	54

## **POPULATION BY RACE\*\***



Benchmark:USA

© 2023 Claritas, LLC. All rights reserved. Source: ©Claritas, LLC 2023. (https://claritas.easpotlight.com/Spotlight/About/3/2023)

Index Colors:	<80	80 - 110	110+

<sup>\*</sup>Top variable chosen from percent composition ranking

<sup>\*\*</sup>Top 5 variables chosen from percent composition ranking

# Pop-Facts® Demographics | Housing & Household



Trade Area: 100 Blackjack Road - 5 mi. Population: 27,304 | Households: 9,603

## **MEDIAN AGE OF HOUSEHOLDER**

53

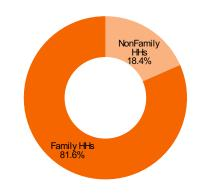
Index:100

### PRESENCE OF CHILDREN\*



41.6% Index: 123

# **HOUSEHOLD TYPE**



## **HOUSING TENURE**



88.7% Index: 138

wn

RENT

11.3%

Rent Index:32

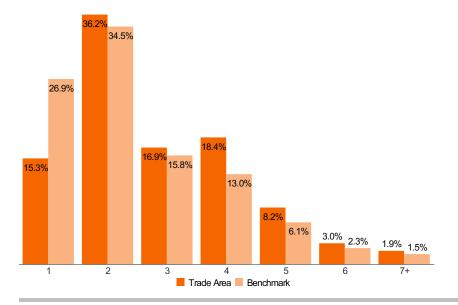
# **AGE OF HOUSING\*\***



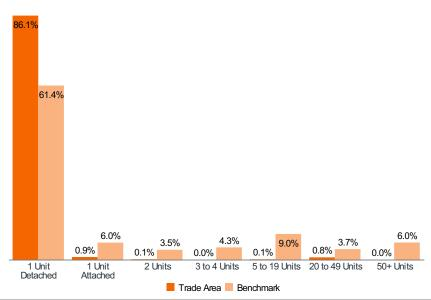
9 - 18 years old

% Comp:38.4 Index:280

### **HOUSEHOLD SIZE**



## **HOUSING UNITS IN STRUCTURE**



Benchmark: USA

© 2023 Claritas, LLC. All rights reserved. Source: ©Claritas, LLC 2023. (https://claritas.easpotlight.com/Spotlight/About/3/2023)

Index Colors:	<80	80 - 110	110+
---------------	-----	----------	------

<sup>\*</sup>Uses the variable "Households with people under age 18"

<sup>\*\*</sup>Chosen from percent composition ranking

# Pop-Facts® Demographics | Affluence & Education



Trade Area: 100 Blackjack Road - 5 mi. Population: 27,304 | Households: 9,603

**EDUCATIONAL ATTAINMENT: TOP 2\*** 



31.5%

Index: 117

High School Graduate



25.0%

Index: 124

Some College, No Degree

**EDUCATION: HISPANIC/LATINO** 



0.3%

Index:10

Bachelor's degree or higher

**POVERTY STATUS** 



95.6%

Index:105

At or above poverty

#### **HOUSEHOLD INCOME**

# (\$)

Median Household Income

\$94,200

Index:128

Average Household Income

\$120,069

Index:114

# HOUSEHOLD INCOME DISTRIBUTION



Benchmark:USA

\*Ranked by percent composition

© 2023 Claritas, LLC. All rights reserved. Source: @Claritas, LLC 2023. (https://claritas.easpotlight.com/Spotlight/About/3/2023)

Index Colors:	<80	80 - 110	110+
			1.1.0

# Pop-Facts® Demographics | Employment & Occupation



Trade Area: 100 Blackjack Road - 5 mi. Population: 27,304 | Households: 9,603

### **OCCUPATIONAL CLASS\***



White Collar

## **UNEMPLOYMENT RATE**



Index:45

Percent of civilian labor force unemployed

## **METHOD OF TRAVEL TO WORK: TOP 2\***



89.0%

Index:118



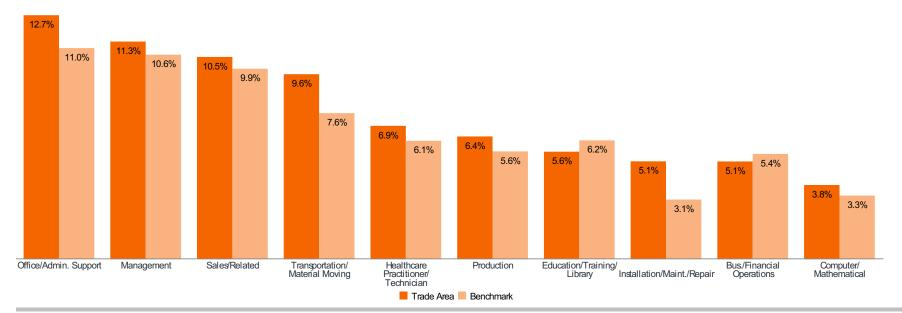
7.8%

Index:88

Travel to work by **Driving Alone** 

Travel to work by Carpooling

## **OCCUPATION: TOP 10\***



Benchmark: USA

\*Chosen from percent composition ranking

© 2023 Claritas, LLC. All rights reserved. Source: ©Claritas, LLC 2023. (https://claritas.easpotlight.com/Spotlight/About/3/2023)

Index Colors: <80 80 - 110 110+	
---------------------------------	--

# Pop-Facts® Demographics | Map



Population: 27,304 | Households: 9,603

Trade Area: 100 Blackjack Road - 5 mi.



# Report Details

Name: Pop-Facts® Demographic Executive Report 2023

**Date / Time:** 5/9/2023 12:04:25 PM

Workspace Vintage: 2023

# Trade Area

Name	Level	Geographies
100 Blackjack Road - 5 mi.		N/A
100 Blackjack Road - 10 mi.		N/A
100 Blackjack Road - 15 mi.		N/A

# Benchmark

Name	Level	Geographies
USA	Entire US	United States

# **DataSource**

Product	Provider	Copyright
Claritas Pop-Facts® Premier 2023	Claritas	©Claritas, LLC 2023
		(https://claritas.easpotlight.com/Spotlight/About