Pop-Facts® Demographics | Population & Race



Trade Area: 825 Woodland Circle - 15 mi.

POPULATION

217,502

HOUSEHOLDS

82,141

ETHNICITY



5.7% Index:100

Hispanic/Latino

HISPANIC ORIGIN*



69.0%

Index:114

Mexican

HOME LANGUAGE*

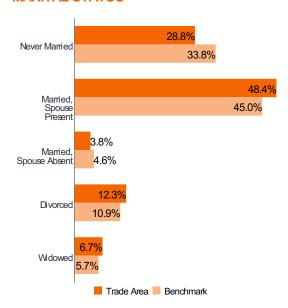


95.7%

Index:122

Only English

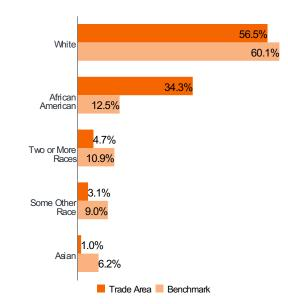
MARITAL STATUS



POPULATION BY AGE

Age	Count	%	Index
0 - 4	13,623	6.3	108
5 - 9	13,897	6.4	107
10 - 14	14,312	6.6	106
15 - 17	8,502	3.9	102
18 - 20	7,592	3.5	86
21 - 24	9,791	4.5	87
25 - 34	28,492	13.1	98
35 - 44	28,432	13.1	101
45 - 54	27,373	12.6	104
55 - 64	27,697	12.7	101
65 - 74	23,453	10.8	101
75 - 84	10,479	4.8	92
85+	3,858	1.8	86

POPULATION BY RACE**



Benchmark:USA

© 2023 Claritas, LLC. All rights reserved. Source: ©Claritas, LLC 2023. (https://claritas.easpotlight.com/Spotlight/About/3/2023)

Index Colors:	<80	80 - 110	110+

^{*}Top variable chosen from percent composition ranking

^{**}Top 5 variables chosen from percent composition ranking

Pop-Facts® Demographics | Housing & Household



Trade Area: 825 Woodland Circle - 15 mi. Population: 217,502 | Households: 82,141

MEDIAN AGE OF HOUSEHOLDER

53

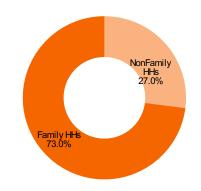
Index:100

PRESENCE OF CHILDREN*



36.9% Index: 110

HOUSEHOLD TYPE



HOUSING TENURE



74.4% Index: 115

Rent

25.6%

Index:72

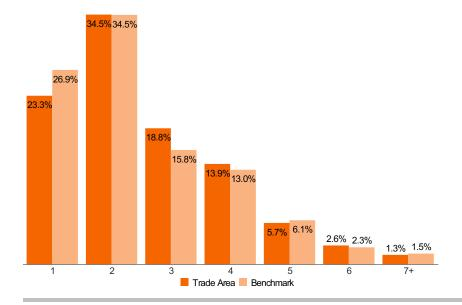
AGE OF HOUSING**



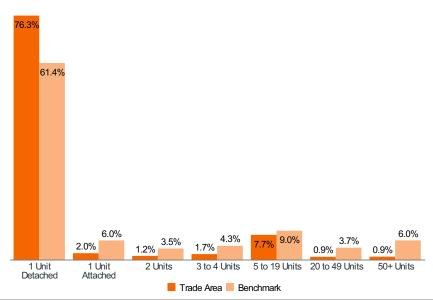
9 - 18 years old

% Comp:19.8 Index:144

HOUSEHOLD SIZE



HOUSING UNITS IN STRUCTURE



Benchmark: USA

© 2023 Claritas, LLC. All rights reserved. Source: ©Claritas, LLC 2023. (https://claritas.easpotlight.com/Spotlight/About/3/2023)

Index Colors:	<80	80 - 110	110+
---------------	-----	----------	------

^{*}Uses the variable "Households with people under age 18"

^{**}Chosen from percent composition ranking

Pop-Facts® Demographics | Affluence & Education



Trade Area: 825 Woodland Circle - 15 mi. Population: 217,502 | Households: 82,141

EDUCATIONAL ATTAINMENT: TOP 2*



31.8%

Index: 118

High School Graduate



24.7%

Index: 123

Some College, No Degree

EDUCATION: HISPANIC/LATINO



0.5%

Index:17

Bachelor's degree or higher

POVERTY STATUS



89.6%

Index:98

At or above poverty

HOUSEHOLD INCOME

\$

Median Household Income

\$65,450

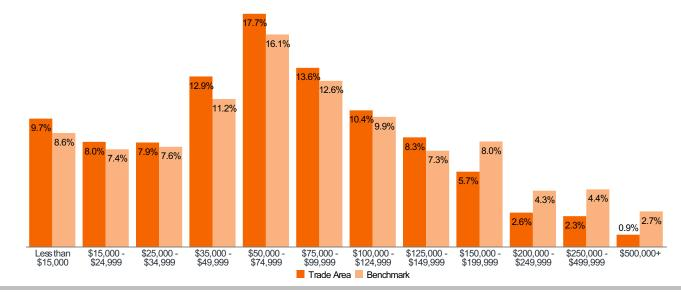
Index:89

Average Household Income

\$85,038

Index:81

HOUSEHOLD INCOME DISTRIBUTION



Benchmark:USA

*Ranked by percent composition

© 2023 Claritas, LLC. All rights reserved. Source: ©Claritas, LLC 2023. (https://claritas.easpotlight.com/Spotlight/About/3/2023)

Index Colors:	<80	80 - 110	110+
IIIUEX COIOIS.	~ 00	00 - 110	110+

Pop-Facts® Demographics | Employment & Occupation



Trade Area: 825 Woodland Circle - 15 mi. Population: 217,502 | Households: 82,141

OCCUPATIONAL CLASS*



White Collar

UNEMPLOYMENT RATE



Index:114

Percent of civilian labor force unemployed

METHOD OF TRAVEL TO WORK: TOP 2*



85.9%

Index:114



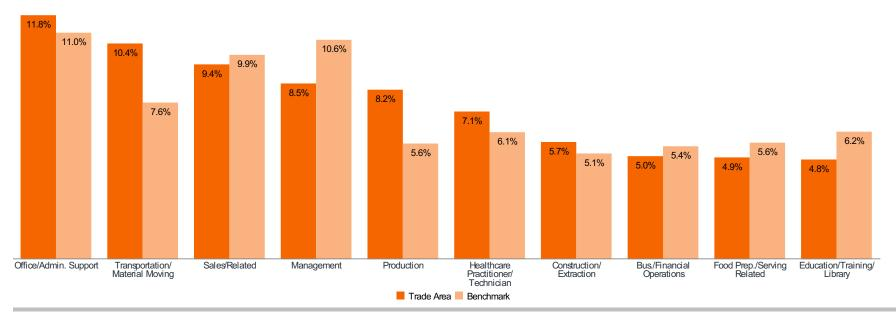
9.1%

Index:103

Travel to work by **Driving Alone**

Travel to work by Carpooling

OCCUPATION: TOP 10*



Benchmark: USA

*Chosen from percent composition ranking

© 2023 Claritas, LLC. All rights reserved. Source: ©Claritas, LLC 2023. (https://claritas.easpotlight.com/Spotlight/About/3/2023)

Index Colors:	<80	80 - 110	110+
---------------	-----	----------	------

Pop-Facts® Demographics | Map



©2006-2023 TomTom

Population: 217,502 | Households: 82,141

Trade Area: 825 Woodland Circle - 15 mi.

77 411 79 27 Ashville 75 Warrior 26 Springville 144 Kimberly [411] Morris Ragland 144 825 Woodland Circle -112 Gardendale 15 mi. Center Point 53 174 411 Trussville Adamsville Lincoln Pell City Moody 78 Leeds 20 Birmingham 34 326 Fairfield 25 207 31} ueytown Sources: Esri, HERE, Garmin, FAO, NOAA, USGS, OpenStreetMap contributors, and the GISTUSE Community

Report Details

Name: Executive Dashboard
Date / Time: 5/9/2023 12:30:32 PM

Workspace Vintage: 2023

Trade Area

Name	Level	Geographies
825 Woodland Circle - 5 mi.		N/A
825 Woodland Circle - 10 mi.		N/A
825 Woodland Circle - 15 mi.		NA

Benchmark

Name	Level	Geographies
USA	Entire US	United States

DataSource

Product	Provider	Copyright
Claritas Pop-Facts® Premier 2023	Claritas	©Claritas, LLC 2023
		(https://claritas.easpotlight.com/Spotlight/About