Pop-Facts® Demographics | Population & Race



Trade Area: 220 Fredia Street - 10 mi.

POPULATION

20,644

HOUSEHOLDS

8,144

ETHNICITY



2.2%

Hispanic/Latino

HISPANIC ORIGIN*



60.3%

Index:99

Mexican

HOME LANGUAGE*

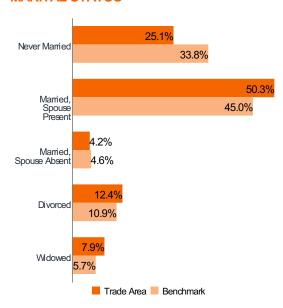


98.7%

Index:126

Only English

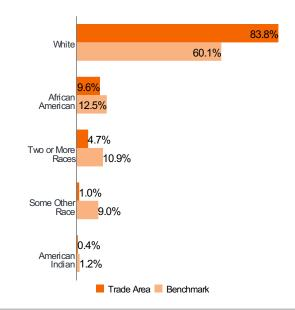
MARITAL STATUS



POPULATION BY AGE

Age	Count	%	Index
0 - 4	1,052	5.1	88
5 - 9	1,109	5.4	90
10 - 14	1,206	5.8	94
15 - 17	768	3.7	97
18 - 20	699	3.4	83
21 - 24	955	4.6	90
25 - 34	2,649	12.8	96
35 - 44	2,476	12.0	93
45 - 54	2,668	12.9	107
55 - 64	2,970	14.4	114
65 - 74	2,561	12.4	116
75 - 84	1,191	5.8	110
85+	340	1.6	80

POPULATION BY RACE**



Benchmark:USA

© 2023 Claritas, LLC. All rights reserved. Source: ©Claritas, LLC 2023. (https://claritas.easpotlight.com/Spotlight/About/3/2023)

Index Colors:	<80	80 - 110	110+

^{*}Top variable chosen from percent composition ranking

^{**}Top 5 variables chosen from percent composition ranking

Pop-Facts® Demographics | Housing & Household



Trade Area: 220 Fredia Street - 10 mi. Population: 20,644 | Households: 8,144

MEDIAN AGE OF HOUSEHOLDER

56

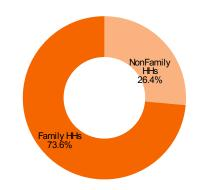
Index:105

PRESENCE OF CHILDREN*



34.6% Index: 103

HOUSEHOLD TYPE



HOUSING TENURE



81.0% Index: 126

RENT

Rent

19.0%

Index:53

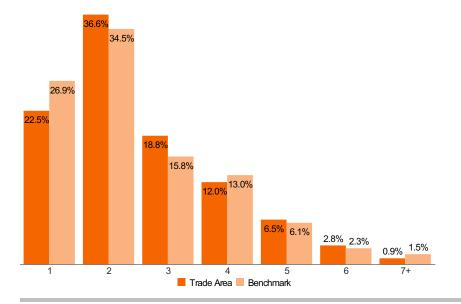
AGE OF HOUSING**



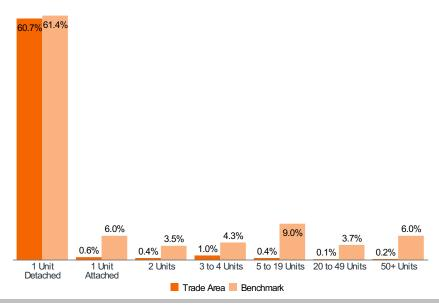
19 - 28 years old

% Comp:23.7 Index:173

HOUSEHOLD SIZE



HOUSING UNITS IN STRUCTURE



Benchmark: USA

© 2023 Claritas, LLC. All rights reserved. Source: ©Claritas, LLC 2023. (https://claritas.easpotlight.com/Spotlight/About/3/2023)

Index Colors	- 20	80 ₋ 110	110+
Index Colors	. \00	80 - 110	110+

^{*}Uses the variable "Households with people under age 18"

^{**}Chosen from percent composition ranking

Pop-Facts® Demographics | Affluence & Education



Trade Area: 220 Fredia Street - 10 mi. Population: 20,644 | Households: 8,144

EDUCATIONAL ATTAINMENT: TOP 2*



37.0%

Index: 138

High School Graduate



23.4%

Index: 116

Some College, No Degree

EDUCATION: HISPANIC/LATINO



0.3%

Index:12

Bachelor's degree or higher

POVERTY STATUS



88.4%

Index:97

At or above poverty

HOUSEHOLD INCOME



Median Household Income

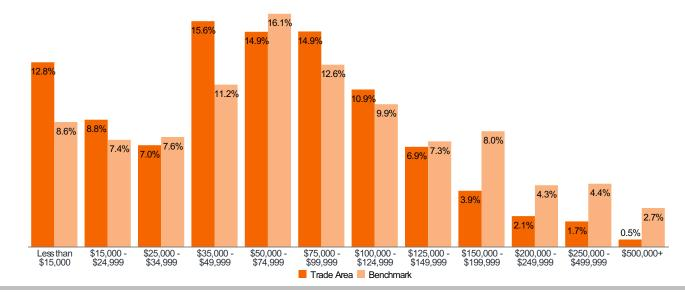
\$58,284

Index:79

Average Household Income \$75,924

Index:72

HOUSEHOLD INCOME DISTRIBUTION



Benchmark:USA

*Ranked by percent composition

© 2023 Claritas, LLC. All rights reserved. Source: ©Claritas, LLC 2023. (https://claritas.easpotlight.com/Spotlight/About/3/2023)

Index Colors:	<80	80 - 110	110+
IIIUEX COIOIS.	~ 00	00 - 110	110+

Pop-Facts® Demographics | Employment & Occupation



Trade Area: 220 Fredia Street - 10 mi. Population: 20,644 | Households: 8,144

OCCUPATIONAL CLASS*



White Collar

UNEMPLOYMENT RATE



Index:153

Percent of civilian labor force unemployed

METHOD OF TRAVEL TO WORK: TOP 2*



87.6%

Travel to work by **Driving Alone**



8.8%

Index:99

Travel to work by Carpooling

OCCUPATION: TOP 10*



Benchmark: USA

*Chosen from percent composition ranking

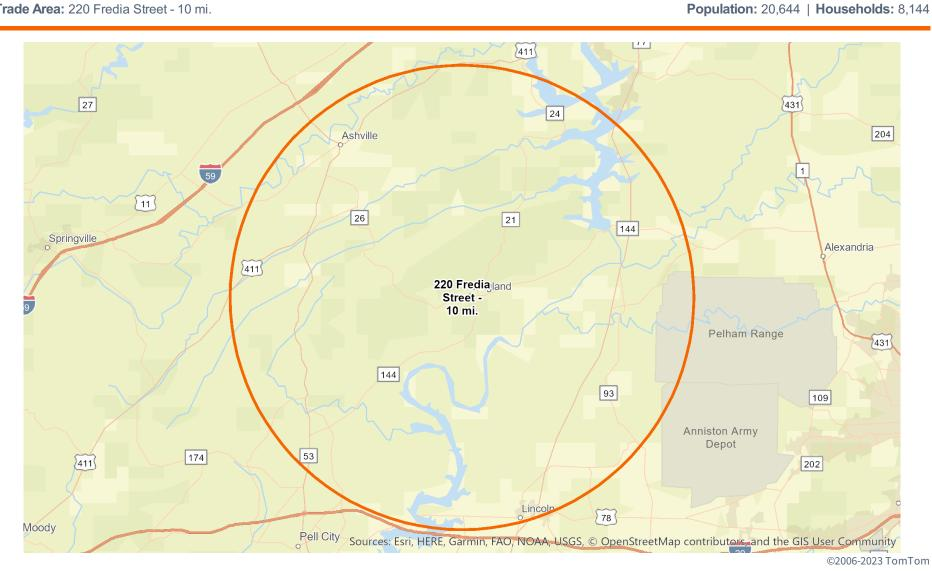
© 2023 Claritas, LLC. All rights reserved. Source: ©Claritas, LLC 2023. (https://claritas.easpotlight.com/Spotlight/About/3/2023)

Index Colors:	<80	80 - 110	110+
---------------	-----	----------	------

Pop-Facts® Demographics | Map



Trade Area: 220 Fredia Street - 10 mi.



Report Details

Name: Executive Dashboard
Date / Time: 5/9/2023 3:47:00 PM

Workspace Vintage: 2023

Trade Area

Name	Level	Geographies
183 Alabama Street - 5 mi.		N/A
183 Alabama Street - 10 mi.		N/A
183 Alabama Street - 15 mi.		N/A
183 Alabama Street - 5 mi.		N/A
183 Alabama Street - 10 mi.		N/A
183 Alabama Street - 15 mi.		N/A
1905 First Avenue North - 5 mi.		N/A
1905 First Avenue North - 10 mi.		N/A
1905 First Avenue North - 15 mi.		N/A
220 Fredia Street - 5 mi.		N/A
220 Fredia Street - 10 mi.		N/A
220 Fredia Street - 15 mi.		N/A
379 Depot Street - 5 mi.		N/A
379 Depot Street - 10 mi.		N/A
379 Depot Street - 15 mi.		NA
160 Walker Drive - 5 mi.		NA
160 Walker Drive - 10 mi.		NA
160 Walker Drive - 15 mi.		N/A

Benchmark

Name	Level	Geographies
USA	Entire US	United States

DataSource

Product	Provider	Copyright
Claritas Pop-Facts® Premier 2023	Claritas	©Claritas, LLC 2023
		(https://claritas.easpotlight.com/Spotlight/About